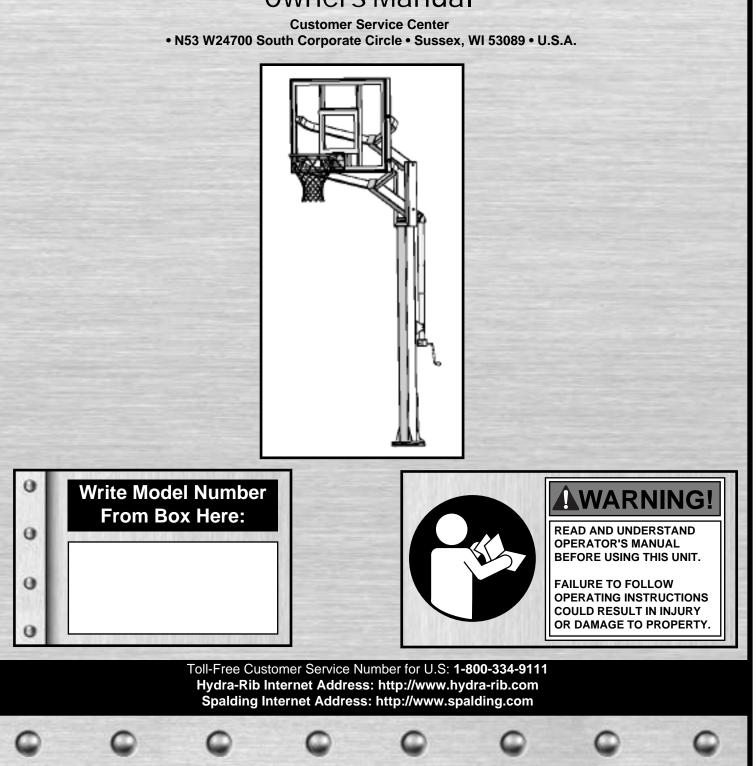
High End Residential In-Ground Basketball System Owners Manual



09/05

IMPORTANT! WRITE MODEL NUMBER FROM BOX ONTO PAGE 1 OF THIS OWNERS MANUAL

SAFETY INSTRUCTIONS A

FAILURE TO FOLLOW THESE SAFETY INSTRUCTIONS MAY RESULT IN SERIOUS INJURY, PROPERTY DAMAGE AND WILL VOID WARRANTY.

Owner must ensure that all players know and follow these rules for safe operation of the system.

To ensure safety, do not attempt to assemble this system without following the instructions carefully. Proper and complete assembly, use and supervision is essential for proper operation and to reduce the risk of accident or injury. A high probability of serious injury exists if this system is not installed, maintained, and operated properly. Check entire box and inside all packing material for parts and/or additional instructional material. <u>Before beginning assembly, read the instructions and identify parts using the hardware identifier and parts list in this document.</u>

- If using a ladder during assembly, use extreme caution.
- Three (3) people are recommended for this operation.
- Before digging, contact utility company to locate underground power cables, gas, and water lines. Ensure there are no overhead power lines within 20 ft. (7 m) radius of pole location.
- Climate, corrosion, excessive use, or misuse could result in system failure.
- If technical assistance is required, contact Customer Service.
- Minimum operational height is 6'6" (1.98 m) to the bottom of backboard.
 This equipment is intended for home recreational use only and NOT excessive competitive play.
- Read and understand the warning label affixed to pole.
- The life of your basketball pole depends on many conditions. The climate, placement of the pole, the location of the pole, exposure to corrosives such as pesticides, herbicides or salts are all important.
- Adult supervision is recommended when adjusting height.
 Serious injury could occur if teeth/face come in contact with backboard, net, or rim.

Most injuries are caused by misuse and/or not following instructions. Use caution when using this system.

For more information on assembly, placement, proper use and maintenance, visit The American Basketball Council website at http://www.smarthoops.com.



WARNING

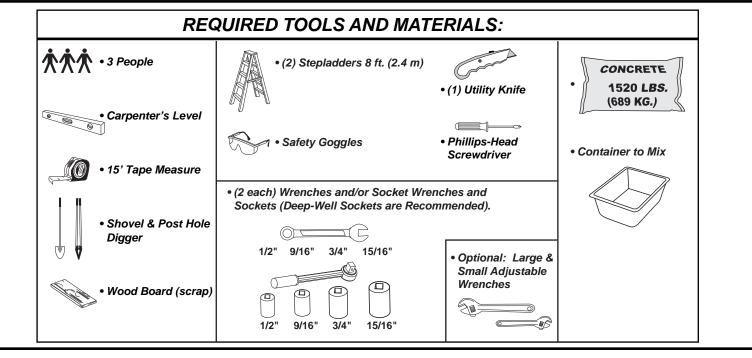
Read and understand warnings listed below before using this product.

Failure to follow these warnings may result in serious injury and/or property damage.

Owner must ensure that all players know and follow these rules for safe operation of the system.

- DO NOT HANG on the rim or any part of the system including backboard, support braces or net.
- During play, especially when performing dunk type activities, keep player's face away from the backboard, rim and net. Serious injury could occur if teeth/face come in contact with backboard, rim or net.
- Do not slide, climb, shake or play on base and/or pole.
- When adjusting height or moving system, keep hands and fingers away from moving parts.
- Do not allow children to move or adjust system.
- During play, do not wear jewelry (rings, watches, necklaces, etc.). Objects may entangle in net.
- Keep organic material away from pole base. Grass, litter, etc. could cause corrosion and/or deterioration.
- Check pole system for signs of corrosion (rust, pitting, chipping) and repaint with exterior enamel paint. If rust has penetrated through the steel anywhere, replace pole
- immediately. • Check system before each use for proper ballast, loose hardware, excessive wear and signs corrosion and repair
- before use.
- Check system before each use for instability.
 Never play on damaged equipment.
- Keep pole top covered with cap at all times.
- See instruction manual for proper installation and maintenance.



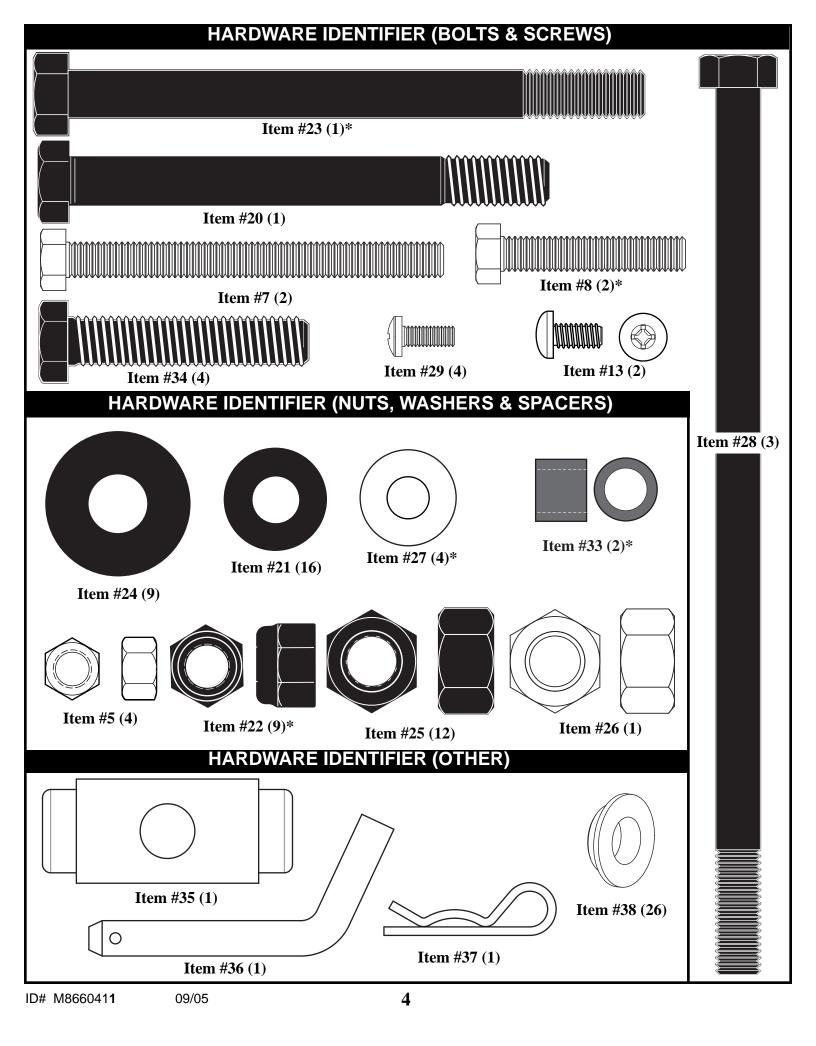


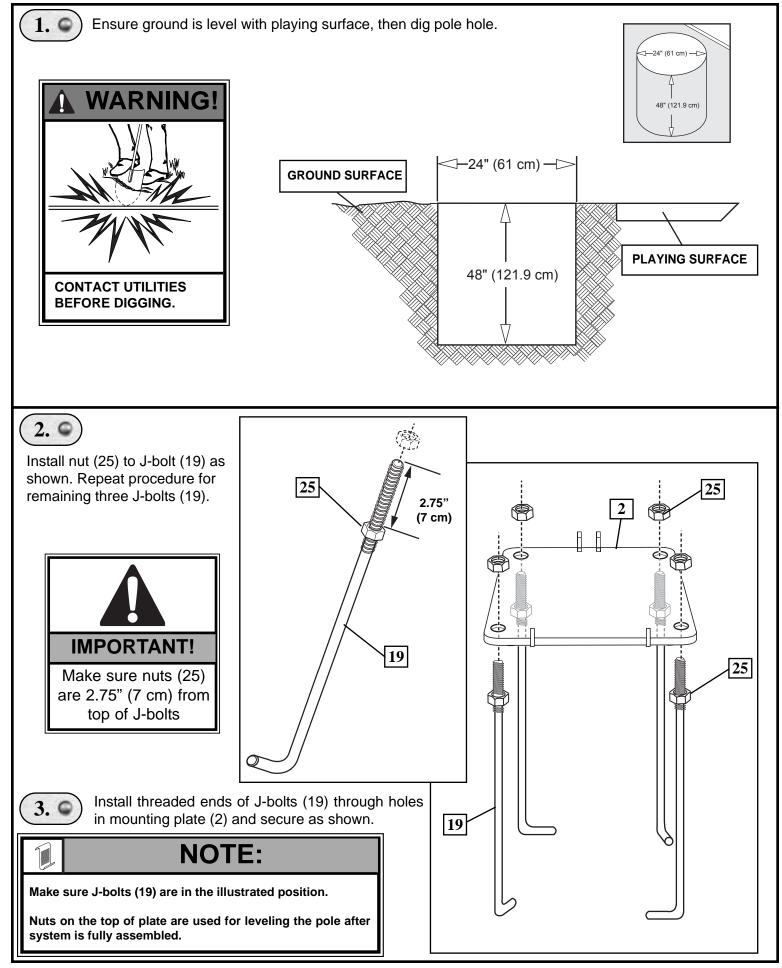
PARTS LIST

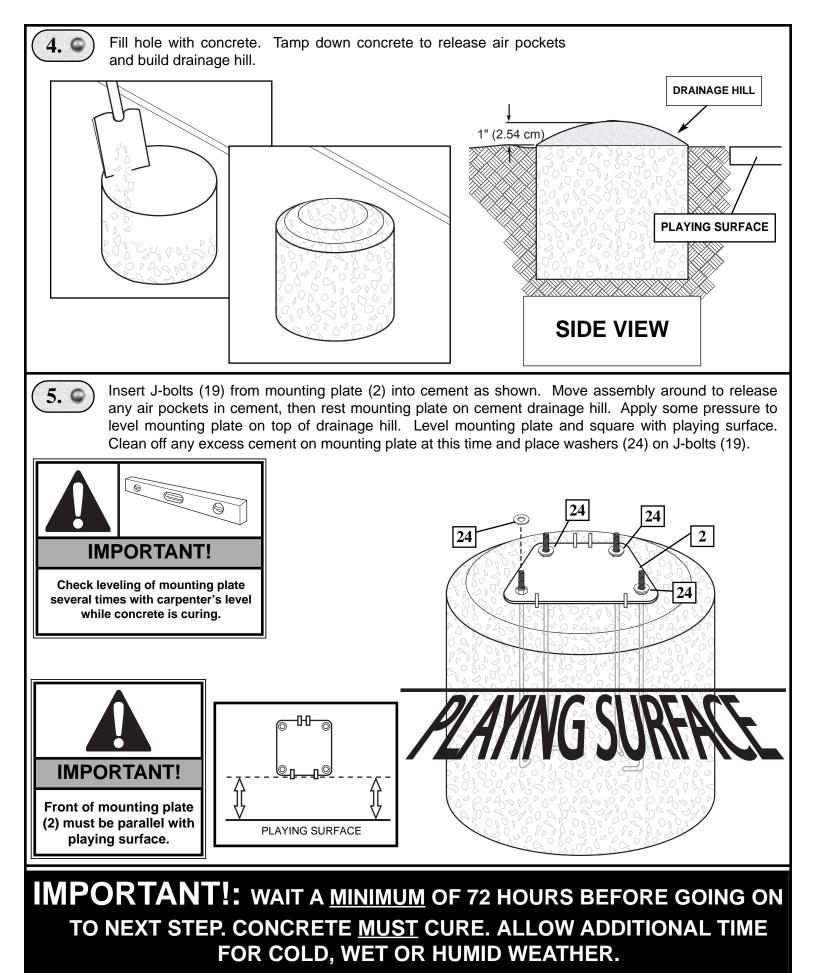
V	<u>ltem</u>	<u>Qty.</u>	<u>Part No.</u>	Description
	1	1	968860	Pole
	2	1	998850	Plate, Anchor, Black
	3	1		Rim Assembly
	4	1		Net
	5	4	203017	Nut, Hex, 3/8-16
	6	4	203300	Washer, Locking, 3/8
	7	2	250001	Bolt, Hex, Tap, 3/8-16 x 4" Long
	8	2*	250002	Bolt, Hex, Tap, 3/8-16 x 2" Long Rot
	9	1	203457	Label, Logo, Vinyl, 2.3" x 2.7" and
	10	1		Backboard
	11	1	516000	Label, Height Adjustment
	12	1	204940	Screw Jack
	13	2	220563	Screw, 1/4-20 x 1/2" Long, Rim Cover
	14	1	80854501	Rod, Threaded Assembly, 5/8-11 x 19.8", Zinc
	15	2	202666	Name Plate, Hydra-Rib or
			204521	Name Plate, Spalding
	16	1		Cover, Rim
	17	1	978850	Yoke, Upper, Center, Pole
	18	1	988855	Yoke, Lower, Center, Pole
	19	4	200573	Bolt, J, 5/8-11 x 24, 3" Thread
	20	1	213630	Bolt, Hex, 1/2-13 x 5, Black Zinc
	21	16	213635	Washer, Flat, .053 I.D., .08 O.D., Black Zinc
	22	9*	213637	Nut, Lock, Nylon Insert, 1/2-13, Black Zinc
	23	1*	213641	Bolt, Hex Head, 1/2"-13 x 6" Black Zinc
	24	9	214046	Washer, Flat, 5/8, Black Zinc
	25	12	214057	Nut, Hex, 5/8-11, Black Zinc
	26	1	205008	Nut, Hex, 5/8-11, Grade 8
	27	4*	203309	Washer, Flat, 3/8"
	28	3	214728	Bolt, Hex, 1/2-13 x 9.25, Black Zinc
	29	4	204733	Screw, #8, .50 Long
	30	2	204735	Height Indicator, Plastic
	31	1	204739	Label, Height Indicator, Right
	32	1	204740	Label, Height Indicator, Left
	33	2*	206311	Spacer, .52 I.D. x .75 I.D. x .5" Long, Plastic
	34	4	205254	Bolt, Hex, 1/2-13 x 2.5, Black Zinc
	35	1	204921	Washer, Barrel
	36	1	204922	Pin, Hitch
	37	1	204923	Pin, Cotter, #8
	38	26	204670	Bushing, Plastic

HEIGHT ADJUSTMENT

* You May Have Extra Parts With This Model.

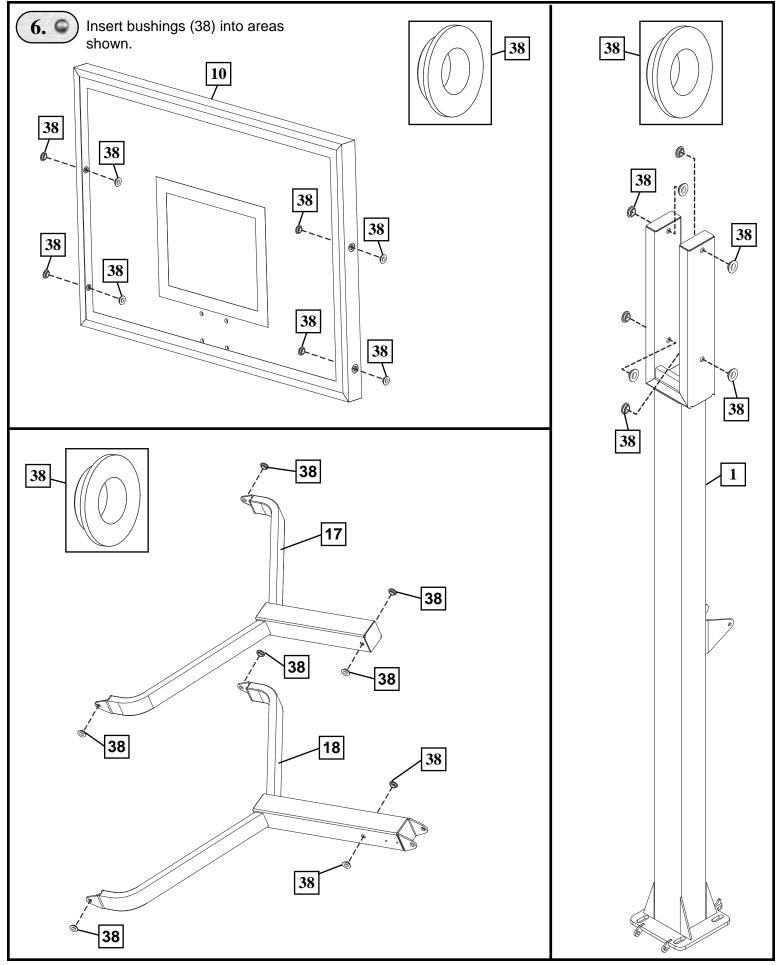


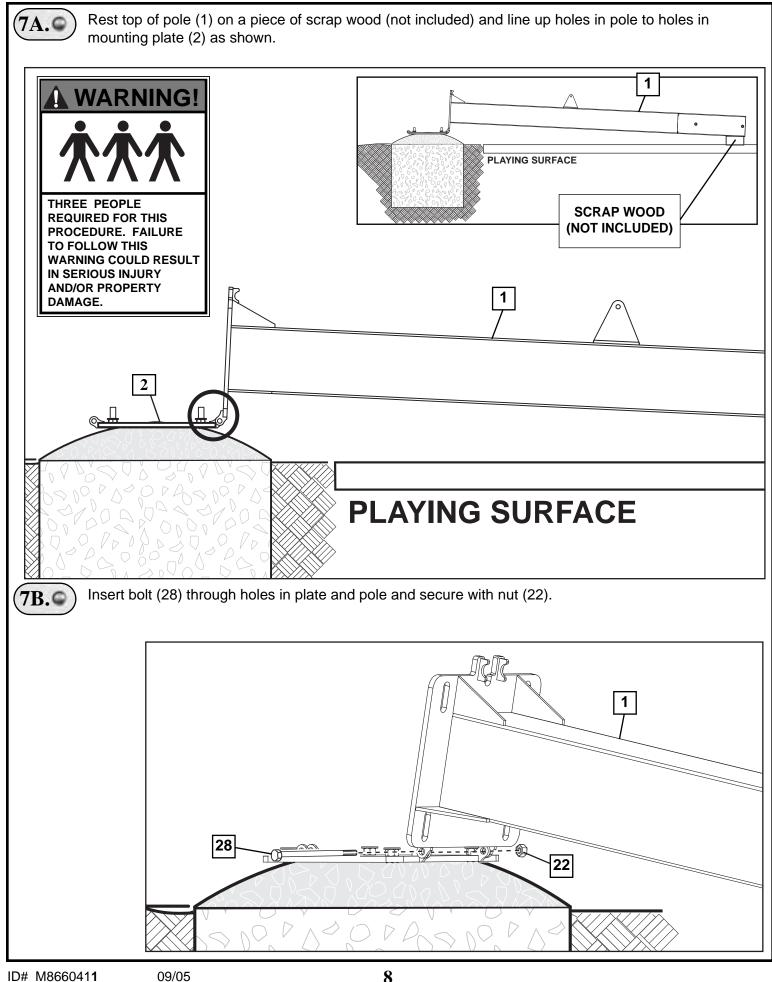




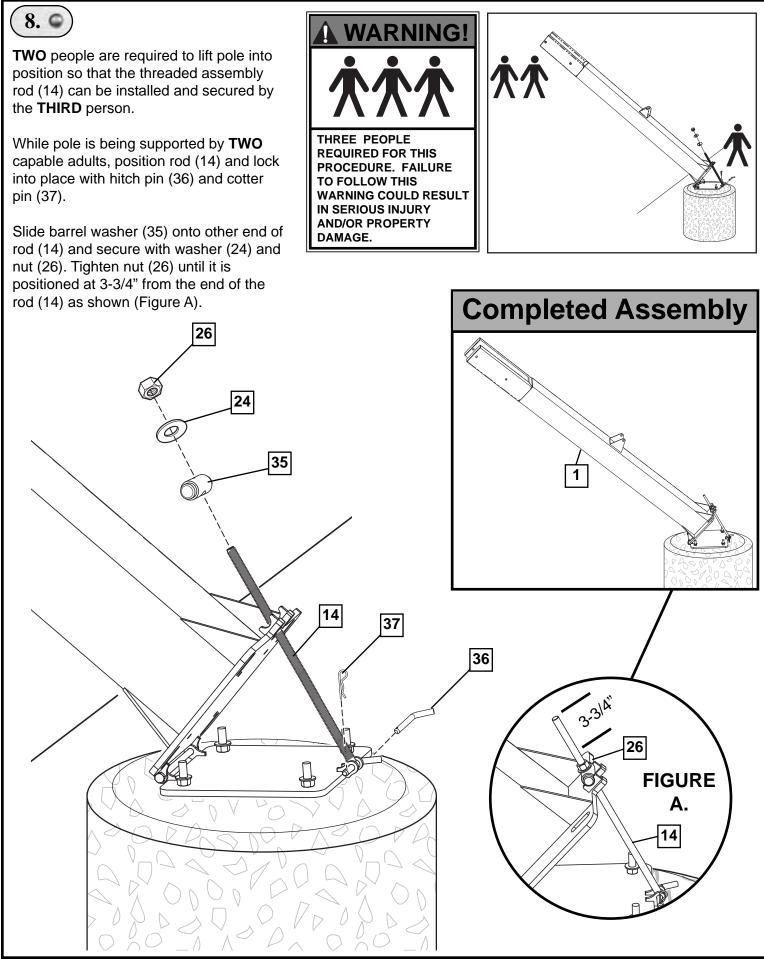
ID# M866041**1**

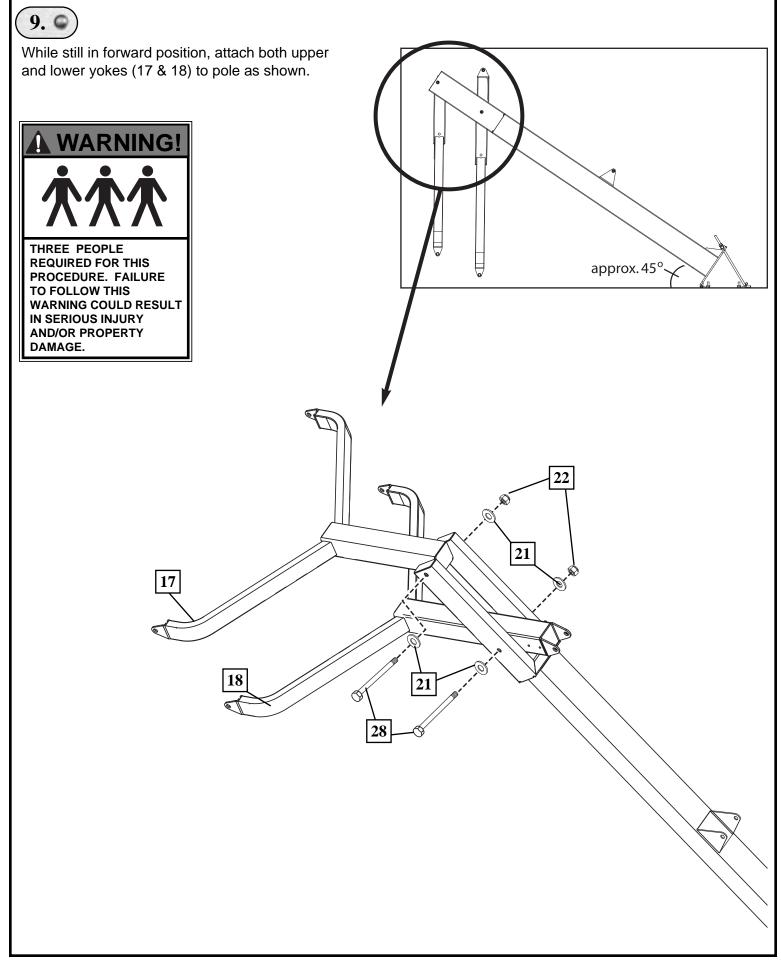
09/05

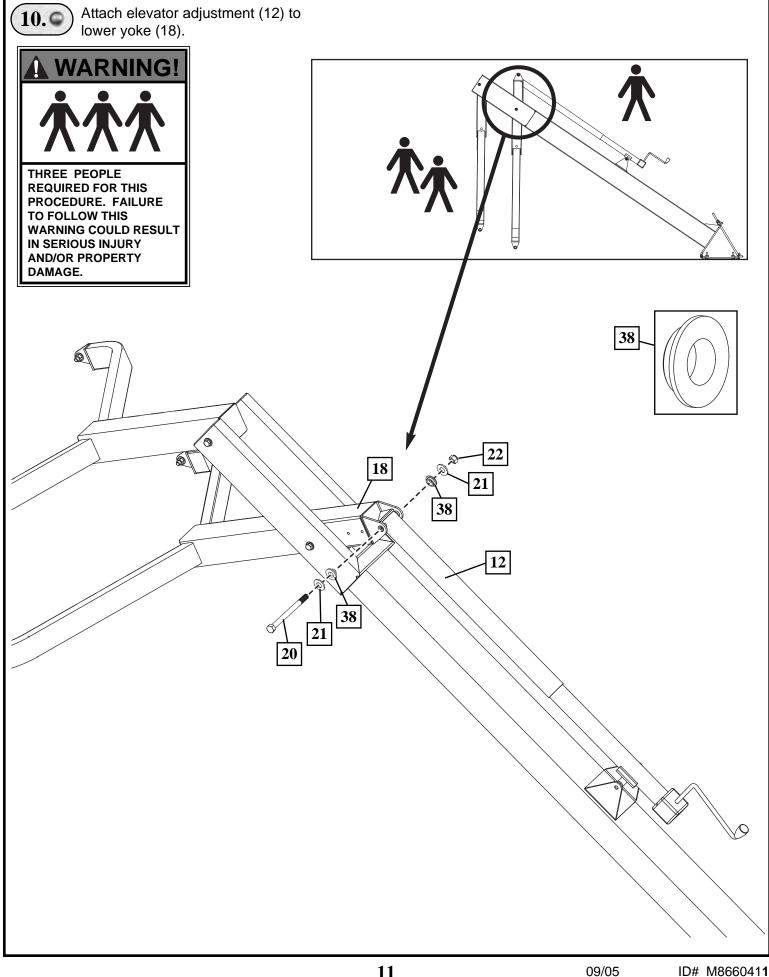


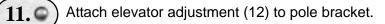


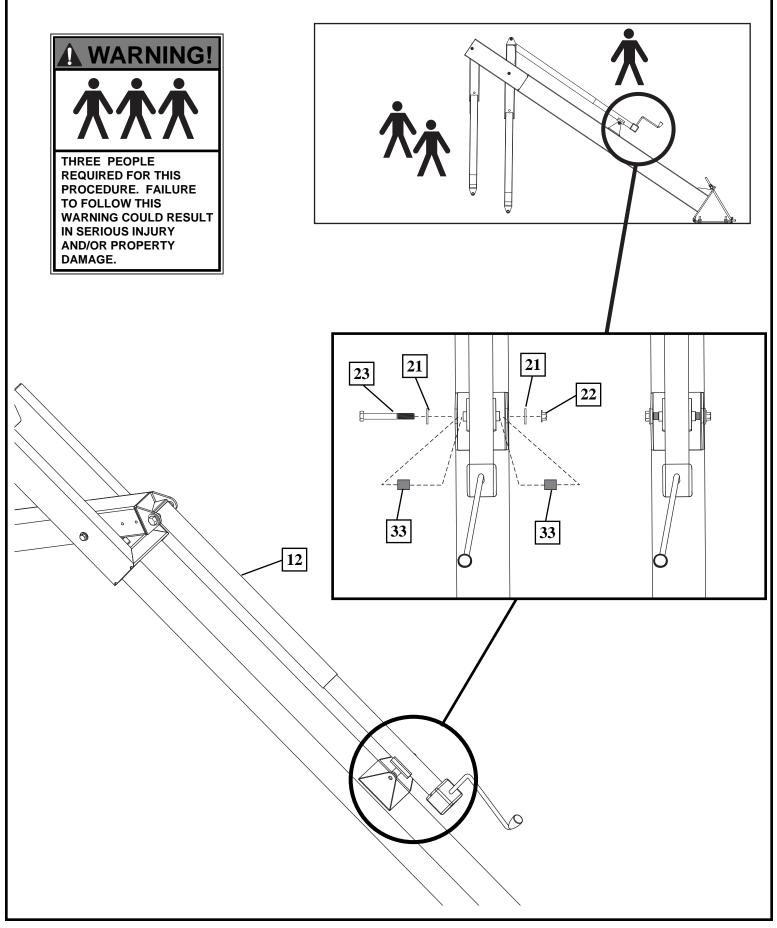
ID# M8660411

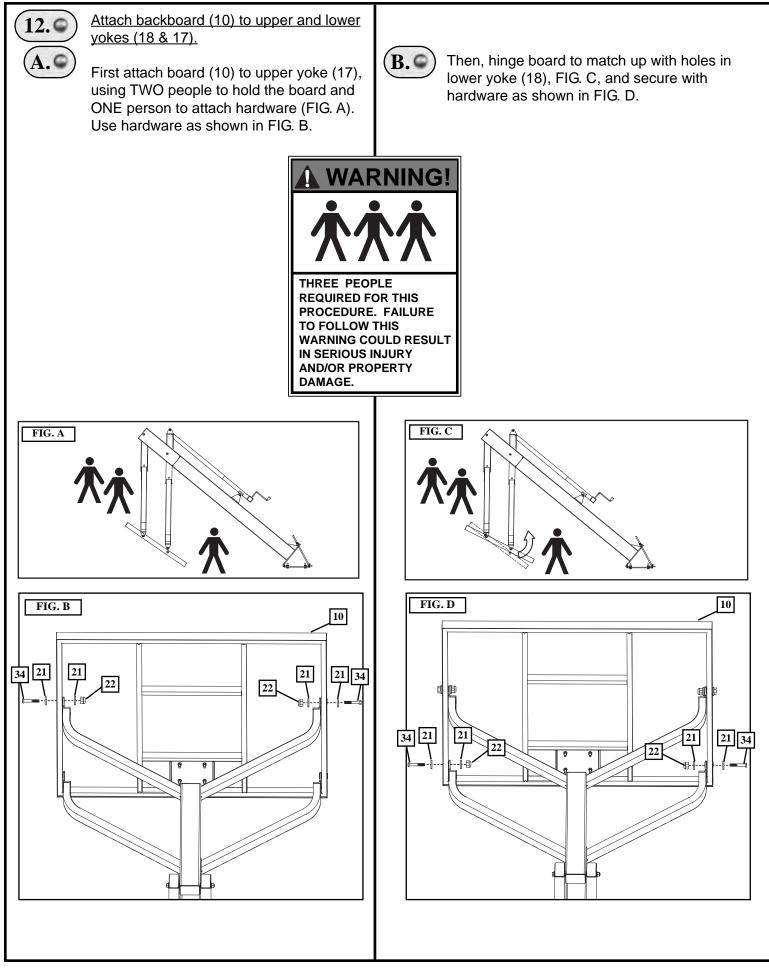


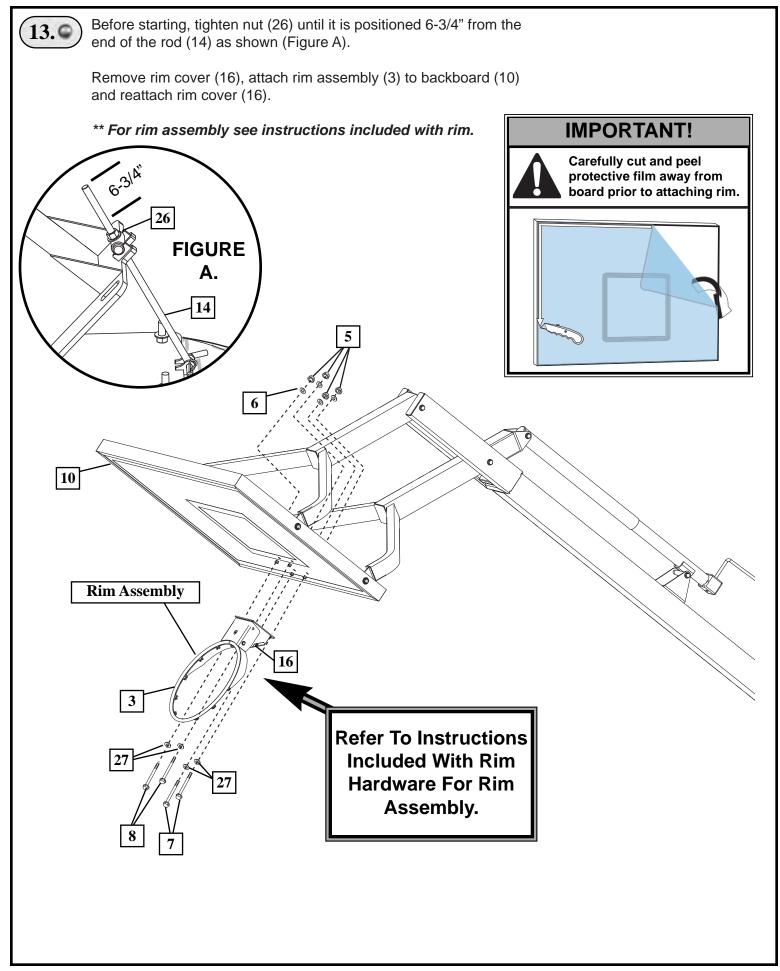


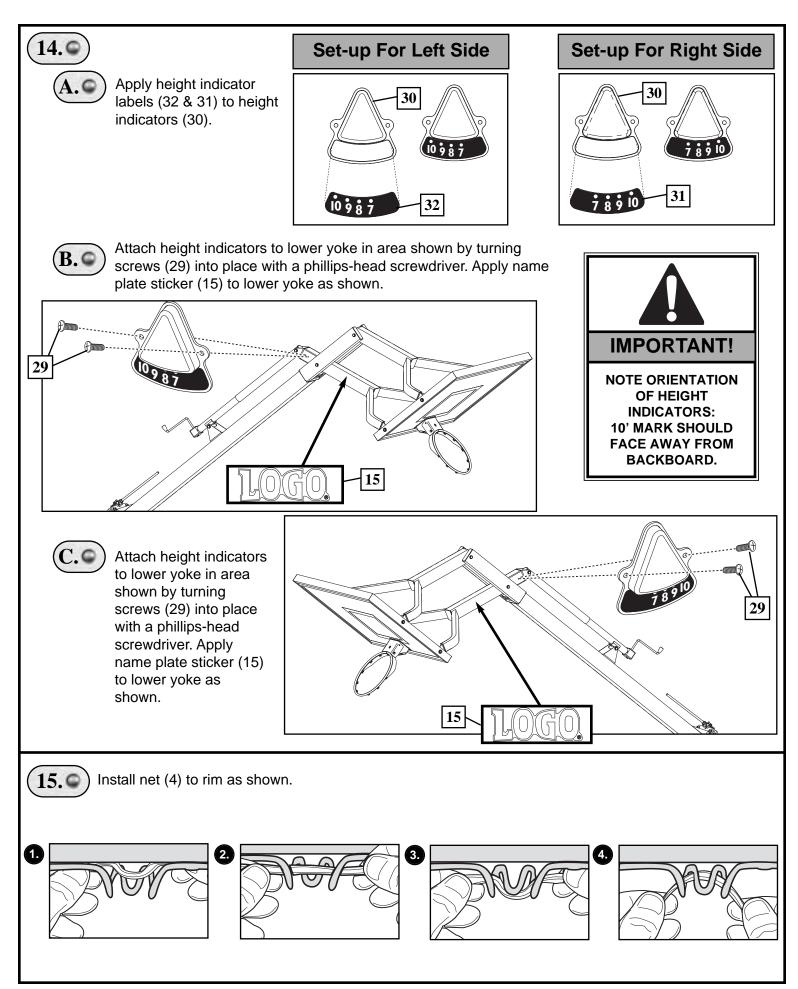


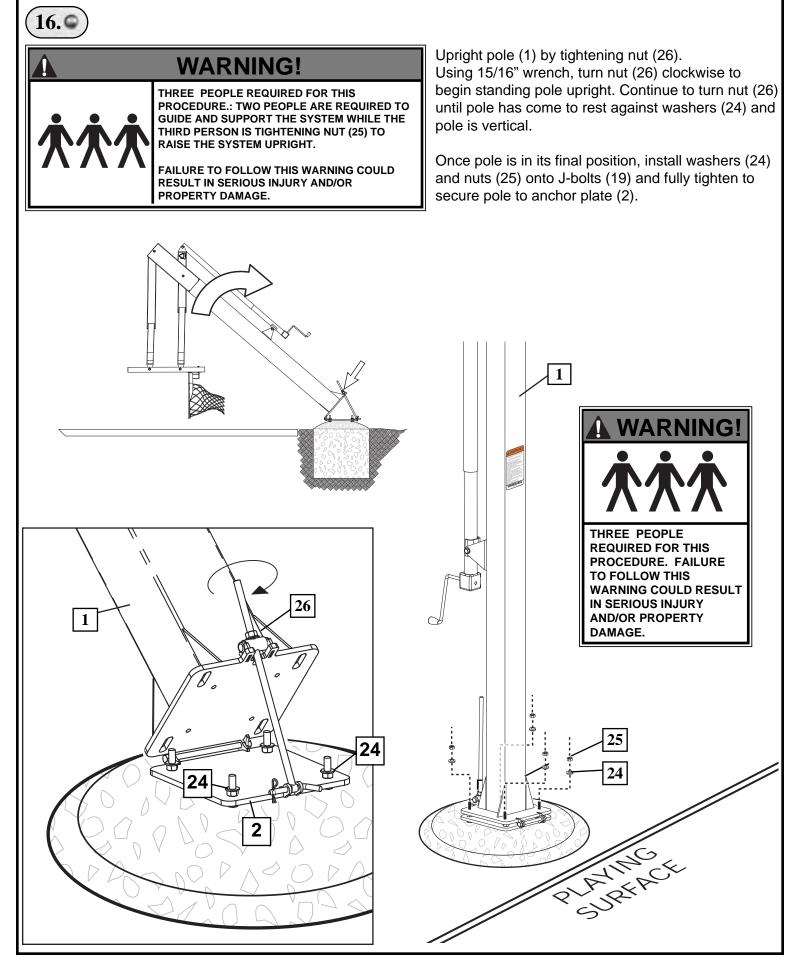


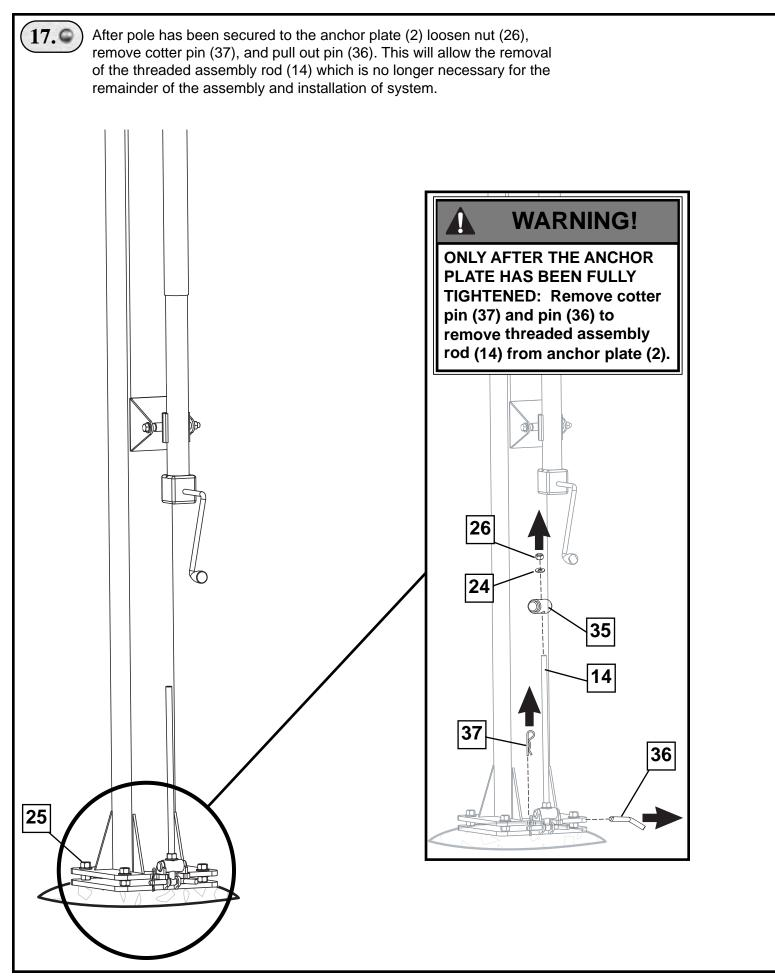


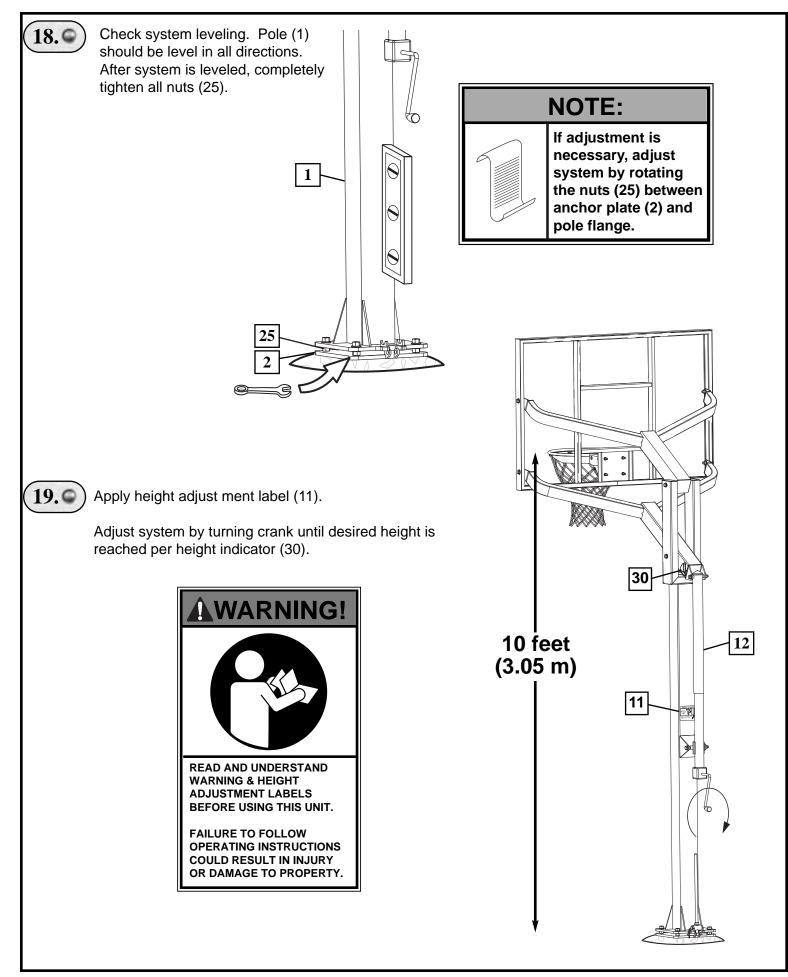












LIMITED LIFETIME WARRANTY

Subject to proper installation and normal use, Hydra-Rib[®] warrants, subject to limitations below, to the original retail purchaser all structural components of the Hydra-Rib[®] system to be free of defects in material and workmanship for the duration of ownership by the original retail purchaser.

Merchandise must be shipped prepaid with a copy of proof of purchase to our factory for examination to see whether it needs to be repaired or replaced. Any labor costs, travel expenses and any other charges involved in the removal, installation or replacement of the defective/repaired parts from/to your Hydra-Rib[®] system will be your (the purchaser's) responsibility. Shipping charges for replaced or warranted merchandise being sent back to the customer from our factory must be prepaid by the customer in advance. If not, the replacement shipment will be sent out collect.

What is Not Covered By This Warranty

Paint or rusted parts. Paint kits will be available to assist in normal maintenance.

RIM

HANGING ON THE RIM WILL VOID YOUR WARRANTY. RIms are not warranted for any defects other than workmanship. Torn back plates, damaged springs, bent rings, damaged eye bolts, and torn or distorted rim supports result from hanging on the rim and are not warranted.

09/05